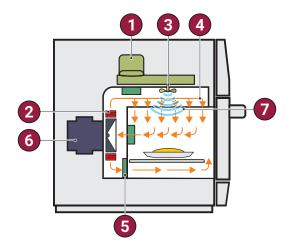


Project _	
Item No	
Quantity _	

Fit Express

Speed Oven





- 1 Magnetron
- 2 Impingement Heater
- 3 Stirrer
- 4 Impinged air
- 5 Catalytic converter
- 6 Blower motor
- 7 Microwaves





RECOMMENDATION

 The Fit Express high-speed oven is designed for efficiently finalizing refrigerated, fresh, or frozen foods, such as breakfast sandwiches, chicken wings, muffins, lasagnas, mac & cheese, sub sandwiches, and other partially prepared dishes. It delivers excellent flavor, appearance, and crispiness. The combination of impinged air and microwaves allows for heating, browning, or toasting foods up to 20 times faster than traditional methods.

TECHNICAL FEATURES AND FUNCTIONALITIES

- Stores unlimited recipes with up to 8 steps each, divided into 16 groups.
- USB port for system updates and importing/exporting groups, recipes, and settings.
- Wi-Fi capabilities, enabling remote management for system updates and importing/exporting groups, recipes, and settings via the IOK online platform.
- Adjustable temperature from 86°F (30°C) to 536°F (280°C).
- Independent control of impinged air (high-speed air blast) and microwaves.
- · User-friendly touchscreen panel.
- Constructed from stainless steel.
- Certified Ventless no need for vent hoods. Easy-to-remove catalytic converter for hassle-free cleaning.
- · Additional functionalities: Test Mode and Favorites.
- Daily cleaning guide with explanatory videos displayed on the screen, demonstrating the step-by-step process.
- Warranty: one (1) year covering manufacturer defects, part failures, and preapproved labor, and two (2) years on all the heating elements, magnetrons, and blower motor of the oven.

INCLUDED ACCESSORIES

- 01 Aluminum Paddle;
- 01 Solid Basket;
- 01 Perforated Basket;
- 01 USB Flash Drive;
- O1- Cleaning kit (1 Dual Trigger Sprayer, 1 Prática Oven Cleaner, 1 Prática Oven Protector, 1 Non-scratch Scrub Pad, and 2 Cleaning Towels).

OPTIONAL ACCESSORIES (Purchased separately)

- Wave Tray;
- Panini Press.

AVAILABLE COLORS

- Black;
- Burnt Orange.



Black Br

Burnt Orange

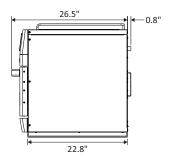


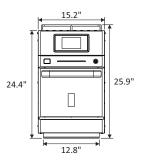


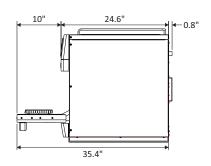
Intertek



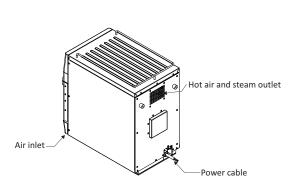
PRODUCT DIMENSIONS

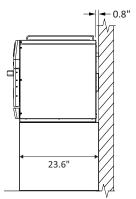


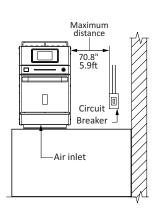




INSTALLATION







ELECTRICAL SPECIFICATIONS

Ensure that the electrical configuration of the building is in accordance with the technical specifications located on the serial plate located on the back panel of the unit.

The outlet should be located no more than 70.8"/5.9ft away from the unit.

This plug must be connected to a properly installed and grounded outlet.

In case of a short circuit, the unit's ground connection reduces the risk of electrical shock.

The customer is responsible for the electrical conditions at the installation site.

Region	Voltage (V)	Phases	Freq. (Hz)	Power (kW)	*Circuit Breaker (A)	Cable	Socket	
USA	208	Single	60	6.2	30	3x10	NEMA	۰
USA	240	Sirigie	60	7.0	30	AWG	6-30	
Canada	208	Single	60	6.2	30	3x10	NEMA	۰
Canada	240	Sirigie	60	7.0	30	AWG	6-30	
*Prática recommends installing a type D circuit breaker								

whilst remaining in accordance with local regulations.

GENERAL INSTRUCTIONS

The oven must be installed on a base or counter that supports the weight of the unit (approximately 147.7 lbs. / 67 kg). For proper ventilation, a minimum space of 0.8" is required between the back of the oven and the wall. The bumper, located at the back of the oven, has been designed to provide this necessary space at the back of the oven and cannot be removed.

Do not block the air inlets and outlets located on the front and back of the oven.

It is not recommended for the unit to be positioned near stoves, deep fryers, hot plates and other equipment that releases fat, fumes and heat.

The oven must be installed at a leveled and ventilated location.

Improper installation may void the equipment warranty.

DIMENSIONS

Fit Express	Product dimensions				Boxed product dimensions				
	Height	Width	Depth	Weight	Height	Width	Depth	Weight	
	25.9"	15.2"	27.3"	147.7lbs 67kg	35.8"	20.1"	35.3"	200lbs 90.7kg	
Chamber dimensions	Capacity		Height		Width		Depth		
	0.45 cu.ft 13L		5.2"		12.4"		12.1"		
01	Left side			Ва		Right side			
Clearance	0"			(O"			